## MTG-S1000 Quick Operation Guide

Module No. 5369

Metal Twisted G model with metal and resin materials fused in a union of strength with beauty





**TOUGH SOLAR** 

**New hollow structure (Core Guard Structure)** 

**Tough TRIPLE G RESIST structure that withstands** 3 types of gravitational acceleration

Simultaneous display of the times in 2 countries

Metal anti-vibration washers

MT-G

Layered composite band combining enhanced wearability with lighter weight

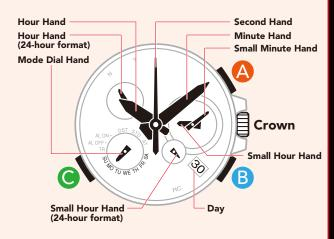
Skilled craftsmanship (Sallaz polishing)

Non-reflective coated Sapphire crystal with impressive strength and visibility



## **Operation from the Timekeeping Mode**

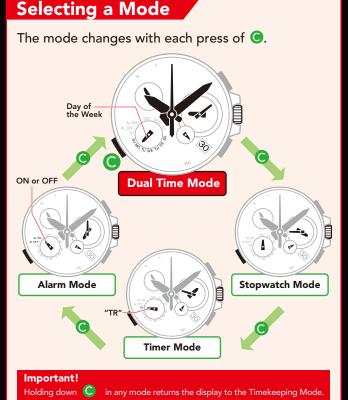
Operations are performed using the watch's crown and the three buttons indicated by the letters (A), (B) and (e) in this guide.



Pulling out, rotating and pushing in the crown

**→**目**→**目

Pull out 1 stop. Pull out 2 stops.



# MTG-S1000 Quick Operation Guide

**Module No. 5369** 

### **Technology & Operation**

#### **TRIPLE G RESIST**

Precision shaping of the hands for optimal weight balance endows them with structural toughness to resist shocks, centrifugal gravity and vibrations.



#### **■** Dual Time

An inset dial with two independent hands installed at the 3 o'clock position enables simultaneous display of two city times. And Smart Access makes switching between the cities easy.

Home Time 24-hour hand

Home Time

**TOKYO: 22:08** 

World Time 24-hour hand

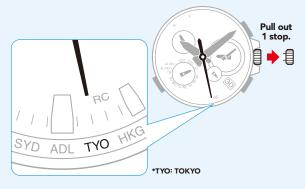
World Time

**NEW YORK: 09:08** 

(Summer Time)

#### **World Time**

- Pull the crown out to the first stop in the Dual Time mode.
- 2 Rotate the crown to move the second hand to the position of your desired city code.
- 2 Push the crown in.



# **Switching between your Home City and World Time City**

Press A for about 3 seconds in the Dual Time mode.
The display switches between your Home City and
World Time City

